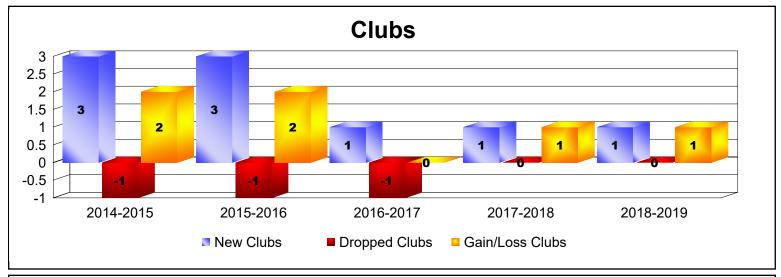
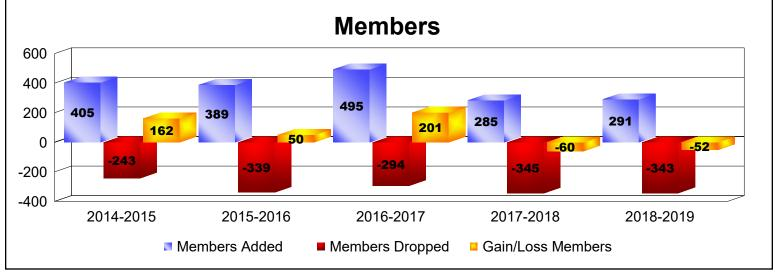
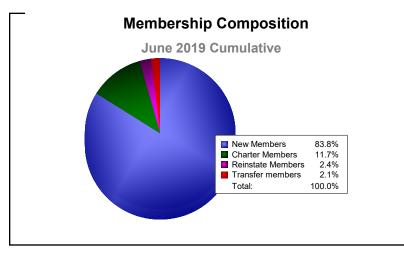
District LD 8

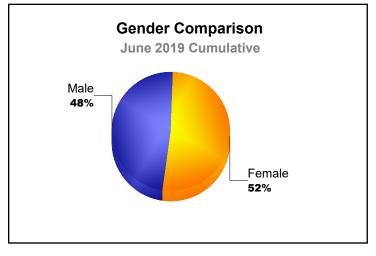
As of June 2019 Cumulative

Year	New Clubs	Dropped Clubs	Gain/ Loss Clubs	New Members	Charter Members	Reinstate Members	Transfer Members	Total Member Added	Total Members Dropped	Gain/ Loss Members
2014-2015	3	-1	2	311	78	12	4	405	-243	162
2015-2016	3	-1	2	309	76	2	2	389	-339	50
2016-2017	1	-1	0	444	32	13	6	495	-294	201
2017-2018	1	0	1	246	26	10	3	285	-345	-60
2018-2019	1	0	1	244	34	7	6	291	-343	-52
Average	2	-1	1	311	49	9	4	373	-313	60









MBR0065 Page 1 of 1 10/23/2019 1:29:17PM